

# It's not as bad as it seems...

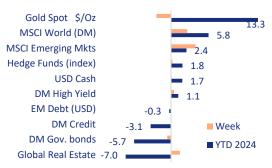
- . The US GDP report for Q1 was a shock with materially slower growth and faster inflation than forecast
- However, consumption is healthy in the US, on the mend in Europe, and March core PCE inflation was benign
- Adding a few brilliant corporate earnings to the mix: the week was volatile but ended pretty well.

No doubt, warning about high volatility in 2024 (with three sources: economic data, geopolitics and politics) was not the most difficult call ever, but it's proving right.

Last week was all about a succession of shockwaves, from economic data and corporate earnings. With regards to the former, the US Q1 GDP report was not far from a trauma. Sequential real GDP growth came in at +1.6% annualized, which compares to a median forecast of 2.5%. To make things worse, the quarterly core PCE inflation came in at +3.7% QoQ where the consensus was expecting +3.4%. Less growth, more inflation, all asset classes fell, especially as the beginning of the week was full of hopes. Big tech earnings were also a rollercoaster: investors hated Meta's massive Al spending plan, but were very impressed by Alphabet's numbers, guidance, and decision to pay dividends, as well as by excellent numbers from Microsoft. Finally, Friday provided the monthly core PCE number for March, which came in just in line with expectations.

Overall, and as surprising as it may sounds when looking at market action, we do not think that the situation has materially changed. The details of the GDP reports are not particularly alarming, with negative contributions from government spending, trade deficit and inventories in particular. This doesn't sound like a consumer recession, especially as confidence remains strong in the US, and as surveys improve in Europe. No doubt, the Fed, which meets next week, cannot deny the fact that the US is running out of disinflation drivers. But they probably don't want to make (another) U-turn in their guidance, especially as they will update their own forecasts (the dot-plot) in June. We haven't changed our positioning, and our key take away from this noisy week is that it's still not time to extend duration. Have a great week.

ASSET CLASSES <u>USD</u> % TOT.RETURN, 2024 & LAST WEEK



MAURICE GRAVIER
Chief Investment Officer
MauriceG@EmiratesNBD.com

ANITA GUPTA Head of Equity Strategy AnitaG@EmiratesNBD.com

GIORGIO BORELLI **Head of Asset Allocation**GiorgioB@EmitatesNBD.com

SATYAJIT SINGH, CFA Head of Fixed Income Strategy SatyajitSI@EmiratesNBD.com



## **Cross-asset Update**

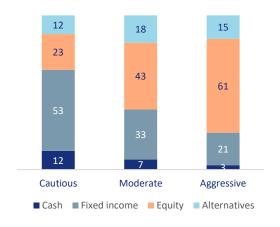
We are starting to see the first signs that US exceptionalism could be about to be fading, leaving scope for outperformance in other markets. Last week showed that US corporate earnings remain strong, the economy resilient, though growing at a slower pace, while inflationary pressures persist. This is overall a combination still supportive of markets, that recovered half of April's losses, though one that is likely to keep the Fed on hold through June this year. At the same time, inflation surprises are now overpowering growth surprises, pointing to a bumpier phase in US equites. Whereas both in the euro area and in the UK growth is accelerating, with different nuances on price pressures, that remain definitely subdued in the former and are again ticking higher in the latter. The outlook for easier policy in Europe starting from June alongside a better economy could provide an interesting window of opportunity for an improved performance of European shares. Interesting developments are also underway in China, with investors warming up to the idea that stocks are very undervalued, and more support measures can be on the way. This is at least the message we are getting from the returns of the Hong Kong shares (+8.8%) for the week, and the Goldman Sachs China Fiscal Stimulus basket, that has been outperforming the broader market year-to-date and is geared towards stocks sensitive to Beijing's fiscal measures.

Non-US equities are more cyclical, so more volatile, hence a sustainable broadening of the rally would require that US yields remain well-behaved. Yields are up for the year in the United States and the recent inflation surprises are not boding well for the immediate future. With growing shorter-term uncertainty on price pressures and the Fed on hold most likely through June, the upside should not be exhausted, especially at the longer end of the curve. But we would not tend to see this as a destabilizing factor, as the US economy is on a slowdown path and eventually the cost of servicing debt will weigh on growth, allowing the Fed to ease policy and maintain domestic and global markets on a positive trajectory.

With Chinese equities on the mend, emerging markets would be the main beneficiaries and should be able to leave behind a prolonged period of underperformance. Cheap EM valuations were lacking a catalyst that is now coming in the form of growth upgrades for China. The JPMorgan China Forecast Revision Index, that measures revisions to the country's real growth, has been rising throughout the year, reflecting China's improving macro outlook. Also, the global manufacturing cycle is now starting to expand again, historically a positive factor for the EM countries that are heavily exposed to the goods sector.

Although there are obvious doubts about the sustainability of the above scenario, for now we think that a window of opportunity is about to open that can be leveraged by investors.

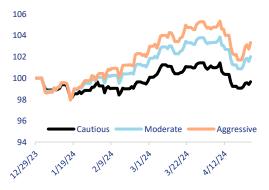
#### TACTICAL ASSET ALLOCATION: SIMPLIFIED POSITIONING



TAA – RELATIVE POSITIONING – MODERATE PROFILE UW/N/OW: Underweight/Neutral/Overweight



TAA – 2024 INDICATIVE PERFORMANCE



Source: Bloomberg. CIO Office calculation based on TAA applied to market indices, net total return in USD.



## **Fixed Income Update**

Last week turned out to be a volatile and interesting one. Macro data generated some surprises. The flash PMIs showed a slowdown in services printing below expectations. Annualized Q1 US GDP came in at 1.6%, much below last quarter's 3.4% and short of the consensus estimate of 2.5%, with govt spending and net exports being the main culprits. On the other hand, the Fed's preferred inflation gauge, the core PCE deflator, was up 0.3% MoM, leaving the YoY reading steady at 2.8%.

The lower growth and sticky inflation in the US raised the specter of stagflation in a tiny corner of the investor's minds. The yield curve bear steepened as the 10 and 30 years moved up between 4 to 6 bps with very high volatility within the week. The 10-year traded between a high of 4.73% and a low of 4.56% last week. Last week, there was a packed Treasury auction schedule with record amounts of 2, 5, and 7-year issuance, which the markets absorbed without a hiccup due to the recent run-up in yields.

Analysts are drawing parallels to last October, with yields at YTD highs and crucial Fed and Treasury announcements due. However, we think last year's moves resulted from a combination of factors, including moderating inflation prints, a dovish tilt in the Fed's outlook, and lower-than-anticipated Treasury auction sizes. These factors seem to be absent this time as the Treasury should hold its nominal auction sizes, and this week's FOMC meeting could turn out slightly hawkish given the recent turn in Fed speak. We don't expect a bullish run in Treasuries anytime soon.

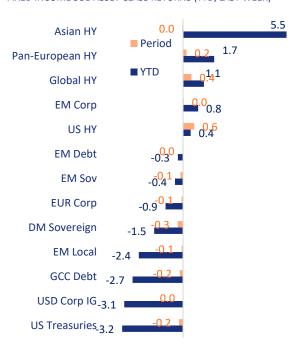
Broader market volatility has been ticking higher in recent days and weeks, spurred by a few notable earnings misses as well as larger re-evaluation of the path towards eventual Fed cuts. According to JPM, IG fund inflows have slowed significantly as rate vol has picked up and total return losses hover around -3% YTD, but on the flipside, supply has also slowed significantly with this week, the slowest of the year so far and MTD supply of \$86bn below the \$94bn average for April. Moreover, as the 'Higher for longer' paradigm remains in place we expect the yield buyers demand to remain strong keeping spread volatility contained.

This week, we have a heavy data and events dossier. Straight off the bat, the FOMC meeting shouldn't generate surprises on the rates front, but investors will parse the Q&A and the policy statement to find clues. This also may be the meeting where we finally get an announcement of the QT taper roadmap. We get the Final US Manufacturing PMI on Wednesday and the conference Board consumer confidence on Tuesday. The all-important payroll data wraps up the week with consensus estimates of a +250k increase in the payrolls. The unemployment rate is anticipated to be around 3.8%, the same as the previous print.

FIXED INCOME KEY CONVICTIONS (2024)



FIXED INCOME SUB ASSET CLASS RETURNS (YTD, LAST WEEK)



Source: Bloomberg



#### **Equity Update**

Last week was upbeat for global equities after three weeks of declines. The standouts were China finally in positive territory up 8% last week and the global tech sector up almost 5%. The S&P 500 index rose 2.7% despite a slowdown in economic growth in Q1, as strong corporate earnings balanced worries over potentially higher- for-longer interest rates. In Europe the STOXX 600 and FTSE 100 were up last week 2.0% and 3.1%, respectively, with the former rising on dovish ECB commentary and the latter on higher commodity (oil) prices. Japan markets were lacklustre last week, and the Yen reached 160 to the USD which is good for exporters but not for Japanese market USD returns. In other EM, India saw gains of 2% after declines the month before and the GCC was one of the few regions to see a down week, surprising as Brent oil remains above \$85/barrel.

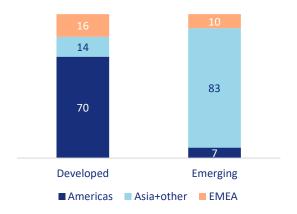
This week has plenty of catalysts with geopolitics, more tech earnings, rate expectations - top of the mind. Stay with quality across regions and sectors. Also, companies that invest see resilient earnings growth and capture the trend. Earnings drive stocks and more important with higher equity valuations (tech, the US and India) and rising bond yields, with persistent inflation.

Last week was crucial for earnings, the UAE saw stellar earnings from the banks and dividends from real estate developers. The economy remains strong. Higher oil, tourism and diversification is leading to more resilient growth for corporates. Valuations are still attractive both absolute and relative specially for banks.

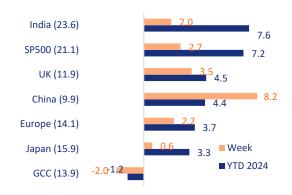
C.40% of the S&P 500 firms reported last week. For Q1 2024, the blended y/y earnings growth rate is 3.5% the third-straight quarter of earnings growth with technology and comm services delivering stellar results. Materials, Energy and the Healthcare sectors have disappointed on the earnings front. Out of the magnificent 7, four reported. Tesla missed the top and bottom lines, but announcement of a more-affordable model to be launched in 1H25, earlier than the previously communicated 2H25, has eased concerns about potential stagnation in its AI and autonomous vehicle initiatives. The stock rose post earnings, it was -40% YTD prior to that. Alphabet's record \$23.7 bn quarterly net income was nearly 25% above expectations. Microsoft announced high capex but this was well received as focus remains on cloud and AI. Meta's future capex plans in the Al field, spooked investors and the stock fell 11% despite providing a 9.4% earnings surprise.

Visa stock gained as earnings beat with continued growth in spending, worldwide payments volume and processed transactions rose. GM topped earnings and sales estimates, and raised full-year financial guidance, up 5.3%. EVs are poised to reach variable cost break-even in 2H, aided by lower prices for raw materials. PepsiCo fell 3%, despite beating on earnings. The North American food and drinks divisions sold fewer goods by volume compared with a year earlier. Drinks volumes were down 5% in the region. International sales were up. Similar feedback from Nestle on North America volumes. Strong earnings reports from Novartis and SAP and European banks are trading the highest since 2015.

## **EQUITY RECOMMENDED REGIONAL POSITIONING**

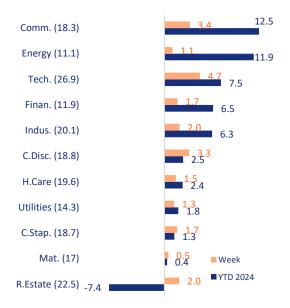


## MAJOR INDICES PERFORMANCE (TR, US\$), P/E in brackets



Source: Bloomberg consensus. MSCI Indices unless specified.

## GLOBAL SECTOR PERFORMANCE (TR, US\$), P/E in brackets



Source: Bloomberg consensus. MSCI All Country World sectors USS.



# DISCLAIMER

#### IMPORTANT INFORMATION

This document is prepared by Emirates NBD Bank (P.J.S.C) ("the Bank" or "Emirates NBD"), licensed and regulated by the Central Bank of the UAE ("Central Bank") and the Securities and Commodities Authority of the UAE ("SCA") and subject to regulation, supervision and control of the Central Bank and SCA, having its head office at Baniyas Road, Deira, PO Box 777, Dubai, United Arab Emirates. This document may be distributed and/or made available by the Bank and its affiliates and subsidiaries, including Emirates NBD Capital KSA CJSC ("ENBD Capital") (through its website, its branches or through any other modes, whether electronically or otherwise).

Emirates NBD and its affiliates, subsidiaries and group entities, including its shareholders, directors, officers, employees and agents are collectively referred to Emirates NBD Group.

Any person (hereinafter referred to as "you", "your") who has received this document or have access to this document shall acknowledge and agree to the following terms.

#### Reliance

Data/information provided in this document are intended solely for information or illustrative purposes and are not designed to initiate or conclude any transaction.

This publication may include data/information taken from stock exchanges or other third-party sources from around the world, which Emirates NBD reasonably believes to be reliable, fair and not misleading, but which have not been independently verified. The provision of certain data/information in this publication may be subject to the terms and conditions of other agreements to which Emirates NBD is a party. Opinions, estimates and expressions of judgment are those of the writer and are subject to change without notice. Emirates NBD or any member of Emirates NBD Group makes no representation or warranty and accepts no responsibility or liability for the sequence, accuracy, completeness or timeliness of the information or opinions contained in this publication. Nothing contained in this publication shall be construed as an assurance by Emirates NBD that you may rely upon or act on any information or data provided herein, without further independent verification of the same by you.

The contents of this document are prepared as of a particular date and time and will not reflect subsequent changes in the market or changes in any other factors, including those relevant to the determination of whether a particular investment activity is advisable. Emirates NBD does not undertake any obligation to issue any further publications or update the contents of this document. Emirates NBD may also, at its sole discretion, update or change the contents herein without notice. Emirates NBD or any member of Emirates NBD Group does not accepts no responsibility whatsoever for any loss or damage caused by any act or omission by you as a result of the information contained in this publication (including by negligence).

References to any financial instrument or investment product in this document are not intended to imply that an actual trading market exists for such instrument or product. Certain investment products mentioned in this document may not be eligible for sale in some jurisdictions, and they may not be suitable for all types of investors. The information and opinions contained in this publication is provided for informational purposes only and have not been prepared with any regard to the objectives, financial situation and particular needs of any specific person, wherever situated. If you wish to rely on or use the information contained in this publication, you should carefully consider whether any investment views and investment products mentioned herein are appropriate in view of your investment experience, objectives, financial resources and relevant circumstances. You should also independently verify and check the accuracy, completeness, reliability and suitability of the information and should obtain independent and specific advice from appropriate professional advisers or experts.

## Confidentiality

This publication may be provided to you upon request (and not for distribution to the general public), on a confidential basis for informational purposes only, and is not intended for trading purposes or to be passed on or disclosed to any other person and/or to any jurisdiction that would render the distribution illegal.

## Solicitation

None of the content in this publication constitutes a solicitation, offer, recommendation or opinion by Emirates NBD to buy, sell or trade in any security or to avail of any service in any jurisdiction. This document is not intended to serve as authoritative legal, tax, accounting, or investment advice regarding any security or investment, including the profitability or suitability thereof and further does not provide any fiduciary or financial advice. This document should also not be used in substitution for the exercise of the prospective investor's judgment.

## **Third Party**

This publication is not intended for use by, or distribution to, any person or entity in any jurisdiction or country where such use or distribution would be contrary to law or regulation. It is the responsibility of any person in possession of this publication to investigate and observe all applicable laws and regulations of the relevant jurisdiction. This publication may not be conveyed to or used by a third party without the express consent of Emirates NBD or its affiliates, subsidiaries or group entities distributing this document. You should not use the data in this publication in any way to improve the quality of any data sold or contributed by you to any third party.

## Liability

Notwithstanding anything to the contrary set forth herein, Emirates NBD, its suppliers, agents, directors, officers, employees, representatives, successors, assigns, affiliates or subsidiaries shall not, directly or indirectly, be liable, in any way, to you or any other person for any: (a) inaccuracies or errors in or omissions from this publication including, but not limited to, quotes and financial data; or (b) loss or damage arising from the use of this publication, including, but not limited to any investment decision occasioned thereby. Under no circumstances, including but not limited to negligence, shall Emirates NBD, its suppliers, agents, directors, officers, employees, representatives, successors, assigns, affiliates or subsidiaries be liable to you for direct, incidental, consequential, special, punitive, or exemplary damages even if Emirates NBD has been advised specifically of the possibility of such damages, arising from the use of this publication, including but not limited to, loss of revenue, opportunity, or anticipated profits or lost business.



# **DISCLAIMER**

This publication does not provide individually tailored investment advice and is prepared without regard to the individual financial circumstances and objectives of person who receive it. The appropriateness of an investment activity or strategy will depend on the person's individual circumstances and objectives and these activities may not be suitable for all persons. In addition, before entering into any transaction, prospective investors should: (i) ensure that they fully understand the potential risks and rewards of that transaction; (ii) determine independently whether that transaction is appropriate given an investor's investment objectives, experience, financial and operational resources, and other relevant circumstances; (iii) understand that any rates of tax and zakat or any relief in relation thereto, as may be referred to in this publication may be subject to change over time; (iv) consult their advisers on the legal, regulatory, tax, business, investment, financial and accounting implications of the investment; (v) understand the nature of the investment and the related contract (and contractual relationship) including, without limitation, the nature and extent of their exposure to risk; and (vi) understand any regulatory requirements and restrictions applicable to the prospective investor

#### **Forward Looking**

Past performance is not necessarily a guide to future performance and should not be seen as an indication of future performance of any investment activity. The information contained in this publication does not purport to contain all matters relevant to any particular investment or financial instrument and all statements as to future matters are not guaranteed to be accurate. Certain matters in this publication about the future performance of Emirates NBD or members of its group (the Group), including without limitation, future revenues, earnings, strategies, prospects and all other statements that are not purely historical, constitute "forward-looking statements". Such forward-looking statements are based on current expectations or beliefs, as well as assumptions about future events, made from information currently available. Forward-looking statements often use words such as "anticipate", "target", "expect", "estimate", "intend", "plan", "goal", "seek", "believe", "will", "may", "should", "would", "could" or other words of similar meaning. Reliance should not be placed on any such statements in making an investment decision, as forward-looking statements, by their nature, are subject to known and unknown risks and uncertainties that could cause actual results, as well as the Group's plans and objectives, to differ materially from those expressed or implied in the forward-looking statements. Estimates of future performance are based on assumptions that may not be realized.

#### Risk

Data included in this publication may rely on models that do not reflect or take into account all potentially significant factors such as market risk, liquidity risk, and credit risk. Emirates NBD may use different models, make valuation adjustments, or use different methodologies when determining prices at which Emirates NBD is willing to trade financial instruments and/or when valuing its own inventory positions for its books and records. The use of this publication is at the sole risk of the investor and this publication, and anything contained herein, is provided "as is" and "as available." Emirates NBD makes no warranty of any kind, express or implied, as to this publication, including, but not limited to, merchantability, non-infringement, title, or fitness for a particular purpose

Investment in financial instruments involves risks and returns may vary. The value of investment products mentioned in this document may neither be capital protected nor guaranteed and the value of the investment product and the income derived therefrom can fall as well as rise and an investor may lose the principal amount invested. Investment products are subject to several risks factors, including without limitation, market risk, high volatility, credit and default risk, illiquidity, currency risk and interest rate risk. It should be noted that the value, price or income of securities denominated in a foreign currency may be adversely affected by changes in the currency rates. It may be difficult for the investor to sell or realise the security and to obtain reliable information about its value or the extent of the risks to which it is exposed. Furthermore, the investor will not have the right to cancel a subscription for securities once such subscription has been made. Prospective investors are hereby informed that the applicable regulations in certain jurisdictions may place certain restrictions on secondary market activities with respect to securities.

Before making an investment, investors should consult their advisers on the legal, regulatory, tax, business, investment, financial and accounting implications of the investment. In receiving this publication, the investor acknowledges it is fully aware that there are risks associated with investment activities. Moreover, the responsibility to obtain and carefully read and understand the content of documents relating to any investment activity described in this publication and to seek separate, independent financial advice if required to assess whether a particular investment activity described herein is suitable, lies exclusively with the investor.

## Intellectual property

This publication has been developed, compiled, prepared, revised, selected, and arranged by Emirates NBD and others (including certain other information sources) through the application of methods and standards of judgment developed and applied through the expenditure of substantial time, effort, and money and constitutes valuable intellectual property of Emirates NBD and such others. All present and future rights in and to trade secrets, patents, copyrights, trademarks, service marks, know-how, and other proprietary rights of any type under the laws of any governmental authority, domestic or foreign, shall, as between the investor and Emirates NBD, at all times be and remain the sole and exclusive property of Emirates NBD and/or other lawful parties.

Except as specifically permitted in writing, you should not copy or make any use of the content of this publication or any portion thereof or publish, circulate, reproduce, distribute or offer this publication for sale in whole or in part to any other person over any medium including but not limited to over-the-air television or radio broadcast, a computer network or hyperlink framing on the internet or construct a database of any kind. Except as specifically permitted in writing, you shall not use the intellectual property rights connected with this publication, or the names of any individual participant in, or contributor to, the content of this publication, or any variations or derivatives thereof, for any purpose. This publication is intended solely for non-commercial use and benefit, and not for resale or other transfer or disposition to, or use by or for the benefit of, any other person or entity. By accepting this publication, you agree not to use, transfer, distribute, copy, reproduce, publish, display, modify, create, or dispose of any information contained in this publication in any manner that could compete with the business interests of Emirates NBD. Furthermore, you should not use any of the trademarks, trade names, service marks, copyrights, or logos of Emirates NBD or its subsidiaries in any manner which creates the impression that such items belong to or are associated with you, except as otherwise provided with Emirates NBD's prior written consent. You shall have no ownership rights in and to any of such items.



# DISCLAIMER

#### IMPORTANT INFORMATION ABOUT UNITED KINGDOM

This publication was prepared by Emirates NBD Bank (P.J.S.C) in the United Arab Emirates. It has been issued and approved for distribution to clients by the London branch of Emirates NBD Bank (P.J.S.C) which is authorised by the Prudential Regulation Authority and regulated by the Financial Conduct Authority (FCA) and the Prudential Regulation Authority in the UK. Some investments and services are not available to clients of the London Branch. Any services provided by Emirates NBD Bank (P.J.S.C) outside the UK will not be regulated by the FCA and you will not receive all the protections afforded to retail customers under the FCA regime, such as the Financial Ombudsman Service and the Financial Services Compensation Scheme. Changes in foreign exchange rates may affect any of the returns or income set out within this publication.

## IMPORTANT INFORMATION ABOUT SINGAPORE

This publication was prepared by Emirates NBD Bank (P.J.S.C) in the United Arab Emirates. It has been issued and approved for distribution to clients by the Singapore branch of Emirates NBD Bank (P.J.S.C) which is licensed by the Monetary Authority of Singapore (MAS) and subject to applicable laws (including the Financial Advisers Act (FAA) and the Securities and Futures Act (SFA). Any services provided by Emirates NBD Bank (P.J.S.C) outside Singapore will not be regulated by the MAS or subject to the provisions of the FAA and/or SFA, and you will not receive all the protections afforded to retail customers under the FAA and/or SFA. Changes in foreign exchange rates may affect any of the returns or income set out within this publication. Please contact your Relationship Manager for further details or for clarification of the contents, where appropriate. For contact information, please visit www.emiratesnbd.com.

#### IMPORTANT INFORMATION ABOUT EMIRATES NBD CAPITAL KSA CJSC

Emirates NBD Capital KSA CJSC ("ENBD Capital"), whose registered office is at P.O. Box 341777, Riyadh 11333, Kingdom of Saudi Arabia, is a Saudi closed joint stock company licensed by the Saudi Arabian Capital Market Authority ("CMA") under License number 37-07086 dated 29/08/2007G (corresponding to 16/08/1428H) to deliver a full range of quality investment products and related support services to individuals and institutions in the Kingdom of Saudi Arabia. ENBD Capital is subject to Capital Market Law, and Implementing Regulations in the Kingdom of Saudi Arabia

ENBD Capital's contact details are T +966 (11) 299 3900 and F +966 (11) 299 3955.

This document may not be distributed in the Kingdom of Saudi Arabia except to such persons as are permitted under the Investment Funds Regulations issued by the Capital Market Authority.

The Capital Market Authority does not make any representation as to the accuracy or completeness of this document, and expressly disclaims any liability whatsoever for any loss arising from, or incurred in reliance upon, any part of this document. Prospective subscribers of the securities offered hereby should conduct their own due diligence on the accuracy of the information relating to the securities offered. If you do not understand the contents of this document, you should consult an authorised financial adviser.