

Markets start H2-2024 on a strong note

- The second half of 2024 starts well for all asset-classes, with more signals of a soft-landing
- The other sources of volatility, especially politics, could become increasingly important
- We will hold our Mid-Year tactical asset allocation committee this week, more updates to come

Last week saw a deluge of economic data releases and political events. Starting with the former, the final June PMIs were overall reassuring about the state of the global economy. There was no drama in manufacturing indicators, and resilience in services overall, which increases further the probability that a "soft landing" scenario is on track. In the US, the minutes from the Fed's FOMC meeting were overall balanced between the battle against inflation and the willingness to avoid employment and financial shocks. The week ended with the US monthly job report: while job creation in June was a bit stronger than expected at 206k vs 190k, the same May number was sharply revised, from 272k to 218k. Bottom-line, hopes for rate cuts are justified, and markets loved it. US Treasury yields dropped by an impressive -15 basis points across the curve, and equities rallied, across regions, especially as the dollar weakened against trade-weighted counterparts. Gold benefitted, and oil prices were steady. It was a good week, lifting the YTD returns of our TAA to respectively +3%, +7% and +9%. Interestingly, this is not far from what we initially expected for the entire year.

Last week was also about elections: the results in the UK and in Iran are probably not game changers, while France delivered a big surprise in snap parliamentary elections: the left came first, followed by the presidential formation, while the right came third. Crucially, no group has a majority, and the house is as split as ever in recent institutional history. This illustrates why we keep on thinking that more volatility could come especially as we approach the US elections.

No doubt, our mid-year TAA Committee will be intense, taking these developments into consideration and refreshing our year-end fair values. Have a great week.

ASSET CLASSES USD % TOT.RETURN, 2024 & LAST WEEK

Gold Spot \$/Oz MSCI World (DM) MSCI Emerging Mkts DM High Yield Hedge Funds (index) USD Cash EM Debt (USD) DM Credit Global Real Estate -2. DM Gov. bonds -4.3



MAURICE GRAVIER Chief Investment Officer MauriceG@EmiratesNBD.com

> ANITA GUPTA Head of Equity Strategy AnitaG@EmiratesNBD.com

GIORGIO BORELLI Head of Asset Allocation GiorgioB@EmitatesNBD.com

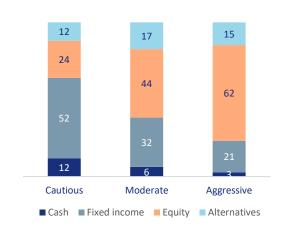
SATYAJIT SINGH, CFA Head of Fixed Income Strategy SatyajitSI@EmiratesNBD.com

Cross-asset Update

The main global economies are decelerating or stabilising as per the latest releases, with underwhelming US ISM prints, a US labour market strong in government and healthcare and softening in the other sectors, disappointing PMI indices in Europe, and stable but muted PMIs in China. At a more aggregate level the OECD Composite Leading Indicators deliver the same message, as the proportion of countries with CLIs that are rising versus the previous month is inflecting lower, pointing to a slowdown in the DM economies. Should investors be concerned or take the data in their stride? Markets are opting for the latter. Cross-asset relationships suggest that market participants are quite unconcerned. DM equities are not faltering, EM stocks are keeping their momentum, oil is rallying, copper rebounding, and the Australian dollar has broken out to the upside against the US dollar. This is the Goldilocks scenario, where weaker growth comes alongside the prospect for rate cuts, in particular two cuts by year-end according to US money markets. The steepening of the 2y10y US Treasury yield curve in the past few weeks confirms that investors see the Fed's easing round the corner. For the same reason, in the five days through Friday EM equities recorded new highs for the year, gold rallied almost 3%, and the US dollar lost 0.9% against its DM peers.

With no recession for now looming on the horizon, the implication of softening activity supported by easier policy down the road is that the equity rally should eventually broaden on a global level from IT to more procyclical sectors and extend from the US to other countries. There are a few flies in the ointment of the overall picture, though. Usually, a rotation out of a key sector comes with some volatility. Also, bitcoin is not participating in the rally, maybe for idiosyncratic reasons, nor are the weakest pockets of the HY market, where minor signs of stress are emerging. This could suggest that equities are overextended, and some consolidation is now overdue. While we are ready to accommodate the market's exuberance, some profit taking in DM stocks seems appropriate. As for EM assets, the third plenum of the communist party in China to be held one week from now will constitute one major catalyst investors are looking to. With expectations guite low, the stage could be set for some positive surprise.

TACTICAL ASSET ALLOCATION: SIMPLIFIED POSITIONING



TAA – RELATIVE POSITIONING – MODERATE PROFILE UW/N/OW: Underweight/Neutral/Overweight

	UW	Ν	OW
Cash			>
DM Gov.			>>>
DM Credit	<		
DM H. Yield		=	
EM Debt	<<		
DM Equity			>
EM Equity			>
Gold		=	
Hedge Funds	<<		
Real Estate	<<		

TAA - 2024 INDICATIVE PERFORMANCE



Source: Bloomberg. CIO Office calculation based on TAA applied to market indices, net total return in USD.

Fixed Income Update

In a year, which has 52 weeks roughly, one week may not matter much. But, for the US Treasuries and by an extension the fixed income segment, last week's macros data releases could have been the most important set of numbers to come out last quarter. Services strength and consumer spending had been the main stays of this economic cycle. Consumer spend had been slowing down as the post-pandemic savings are exhausted. However, the ISM Services saw a sharp 5-point drop in June to 48.8 vs consensus estimates of 52.7. This is the lowest measure for the data point since 2020. Initial Jobless claims for the week ending 29th June increased by 5k to 238k and seem to have settled for a higher range than earlier this year. Friday's NFP numbers were slightly higher than expected, but the unemployment ticked up to 4.1%. Also, the three-month moving average is down to 177k, its lowest level since January 2021. German Factory orders disappointed last Thursday. The monthon-month contraction deepened to 1.6% in June from a contraction of 0.6% in May.

These are indications that global growth momentum is slowing down. Treasury yields should reflect this. From the earlier 4.3% to 4.7% range for the 10-year US Treasury yield we expect a lower trading range of 4% to 4.5%. For 10-year yields to extend below 4% would require an economic shock which is not yet priced in. Thus, extending duration slightly above index duration makes sense for Fixed Income portfolios. This Thursday's inflation data remains important. All the above soft data means the Fed can no longer ignore the weakness in labour. Our base case for a September cut gains more credibility. Markets are now pricing in close to a threequarter probability of a rate cut in September and 110 bps of rate cuts in the next 12 months up from 95 bps last Thursday.

Credit segments are reflecting similar sentiments with spreads widening for the riskier segments while compressing for the Investment Grade issuers. The Bloomberg Benchmark OAS spreads for HY and EM Debt widened by 3 bps, whereas IG benchmark spreads tightened by 2 bps. Both HY and EM Debt spreads are trading wider to their 3-month averages, while the IG spread is at its median for the same duration. In case of a soft landing, we expect spreads to initially widen before the Fed steps in.

The weakness in A-rated bonds from the KSA provides investors with an opportunity to play the GCC bonds markets in a couple of ways. Firstly, the quasi-sovereigns and the government-owned banks for the region that trade at least 25bps above the underlying sovereign curve with duration of 5 to 10 years seem a good trade and should outperform the EM IG benchmark in the next 12 months. Secondly, a barbell approach with 10+ years of A rated GREs combined with short duration (less than 3 years) HY names from the region is a slightly aggressive way of investing in the regional bonds.

FIXED INCOME KEY CONVICTIONS (2024)

DEVELOPED MARKETS
Overall overweight DM FI
OW Government Bonds
Neutral corporate (IG & HY)
EMERGING MARKETS
Overall UW EM Debt
Favor quality and selectivity

FIXED INCOME SUB ASSET CLASS RETURNS (YTD, LAST WEEK)

Asian HY	0.3	10.5
EM Corp	Period 4.0	
Global HY	■ YTD 0.5 3.7	
Pan-European HY	0.4 3.6	
US HY	0.3 2.9	
EM Debt	0.5 2.7	
EM Sov	0.5 2.5	
GCC Debt	■ 0.2 0.5	
EUR Corp	8:3	
DM Sovereign	0.1	
USD Corp IG	-0.1 1.0	
US Treasuries	-0.3 0.6	
EM Local	-1.0 0.3	

Source: Bloomberg

Equity Update

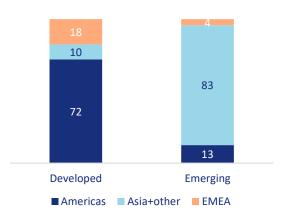
All about growth so far this year with market leaders featuring the growth companies (semis, big tech, obesity), regions (India and the US) and sectors (tech and comm. services). A good start to July, with UK markets stabilizing with a majority Labour win, US markets continue to be driven up by tech (the mag 7 and semis) and lower inflation is supporting rate cuts for later this year. Global equities are at all-time highs gaining 2% last week, both developed and emerging markets in sync, however more vulnerable to any disappointment in earnings specially from the tech giants or escalation in geopolitical (elections and regional conflict) risks. A goldilocks scenario and the central bank put continue to provide support to markets.

Election outcomes in India and the UK are seen as providing certainty to policy and markets for both regions. We expect the UK FTSE Index to rally, though its companies are more global than local with commodity, oil and consumer concentration - as policy stability postelection plus the rate-cut path looks positive for market performance. Also, high dividend yields, low valuations and mid-single digit earnings growth stand out. France is in limbo with election results looking like a standoff and for the US it's too early for direction.

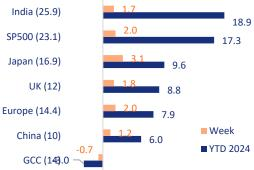
Another good week for US equities, the S&P 500 is at 5567, gaining 17.6% year to date with the Nasdaq +22.7%. The tech sector gained almost 4% last week, with semi stocks still the favourites. Nvidia has been range bound. Disinflation remains on track, with more central bank easing expected. US earnings season kicks off this week with the big banks and tech next week. 9% earnings growth expected for the broader Index for Q2 y/y with double that for the tech sector and 30% for the Mag 7. Global growth may be cooling off, but is close to trend, which backstops earnings and margins. AI still a large part of the corporate earnings growth narrative and companies investing in AI are aiding the Tech Mag 7 top and bottom lines. Tesla last in the pack to get positive for the year. Concentration risk to be watched with 10 companies constituting 40% of the S&P 500.

Following a good June performance, the UAE markets were flat last week, with utilities and industrials rallying -Dewa, Dubai Taxi and Parkin gaining c. 5%. Attractive valuations and dividend yield at play. Investment in the region is gaining with Shell, BP among firms taking stakes in ADNOC's LNG project export project plant in Ruwais, as per reports. Capital issuance in the region stays strong and the KSA has the Al-Hokail Academy Specialized Digital Polyclinics Co IPO on offer. Asian markets have Japan continuing to gain in local currency terms and China lackluster with the Plenum not expected to have major announcements. In Asia too, semis stand out with both TSMC and Samsung with robust revenue growth, though the latter has a worker strike currently on. India still the best performer amongst regions globally, aided by strong earnings growth. We will publish our H2 strategy next week.

FOUITY RECOMMENDED REGIONAL POSITIONING

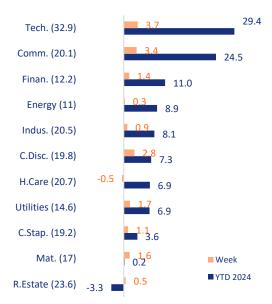


MAJOR INDICES PERFORMANCE (TR, US\$), P/E in brackets



Source: Bloomberg consensus. MSCI Indices unless specified.





Source: Bloomberg consensus. MSCI All Country World sectors US\$.



DISCLAIMER

IMPORTANT INFORMATION

This document is prepared by Emirates NBD Bank (P.J.S.C) ("**the Bank**" or "**Emirates NBD**"), licensed and regulated by the Central Bank of the UAE ("**Central Bank**") and the Securities and Commodities Authority of the UAE ("**SCA**") and subject to regulation, supervision and control of the Central Bank and SCA, having its head office at Baniyas Road, Deira, PO Box 777, Dubai, United Arab Emirates. This document may be distributed and/or made available by the Bank and its affiliates and subsidiaries, including Emirates NBD Capital KSA CJSC ("**ENBD Capital**") (through its website, its branches or through any other modes, whether electronically or otherwise).

Emirates NBD and its affiliates, subsidiaries and group entities, including its shareholders, directors, officers, employees and agents are collectively referred to Emirates NBD Group.

Any person (hereinafter referred to as "you", "your") who has received this document or have access to this document shall acknowledge and agree to the following terms.

Reliance

Data/information provided in this document are intended solely for information or illustrative purposes and are not designed to initiate or conclude any transaction.

This publication may include data/information taken from stock exchanges or other third-party sources from around the world, which Emirates NBD reasonably believes to be reliable, fair and not misleading, but which have not been independently verified. The provision of certain data/information in this publication may be subject to the terms and conditions of other agreements to which Emirates NBD is a party. Opinions, estimates and expressions of judgment are those of the writer and are subject to change without notice. Emirates NBD or any member of Emirates NBD Group makes no representation or warranty and accepts no responsibility or liability for the sequence, accuracy, completeness or timeliness of the information or opinions contained in this publication. Nothing contained in this publication shall be construed as an assurance by Emirates NBD that you may rely upon or act on any information or data provided herein, without further independent verification of the same by you.

The contents of this document are prepared as of a particular date and time and will not reflect subsequent changes in the market or changes in any other factors, including those relevant to the determination of whether a particular investment activity is advisable. Emirates NBD does not undertake any obligation to issue any further publications or update the contents of this document. Emirates NBD may also, at its sole discretion, update or change the contents herein without notice. Emirates NBD or any member of Emirates NBD Group does not accepts no responsibility whatsoever for any loss or damage caused by any act or omission by you as a result of the information contained in this publication (including by negligence).

References to any financial instrument or investment product in this document are not intended to imply that an actual trading market exists for such instrument or product. Certain investment products mentioned in this document may not be eligible for sale in some jurisdictions, and they may not be suitable for all types of investors. The information and opinions contained in this publication is provided for informational purposes only and have not been prepared with any regard to the objectives, financial situation and particular needs of any specific person, wherever situated. If you wish to rely on or use the information contained in this publication is provided for investment products mentioned herein are appropriate in view of your investment experience, objectives, financial resources and relevant circumstances. You should also independently verify and check the accuracy, completeness, reliability and suitability of the information and should obtain independent and specific advice from appropriate professional advisers or experts.

Confidentiality

This publication may be provided to you upon request (and not for distribution to the general public), on a confidential basis for informational purposes only, and is not intended for trading purposes or to be passed on or disclosed to any other person and/or to any jurisdiction that would render the distribution illegal.

Solicitation

None of the content in this publication constitutes a solicitation, offer, recommendation or opinion by Emirates NBD to buy, sell or trade in any security or to avail of any service in any jurisdiction. This document is not intended to serve as authoritative legal, tax, accounting, or investment advice regarding any security or investment, including the profitability or suitability thereof and further does not provide any fiduciary or financial advice. This document should also not be used in substitution for the exercise of the prospective investor's judgment.

Third Party

This publication is not intended for use by, or distribution to, any person or entity in any jurisdiction or country where such use or distribution would be contrary to law or regulation. It is the responsibility of any person in possession of this publication to investigate and observe all applicable laws and regulations of the relevant jurisdiction. This publication may not be conveyed to or used by a third party without the express consent of Emirates NBD or its affiliates, subsidiaries or group entities distributing this document. You should not use the data in this publication in any way to improve the quality of any data sold or contributed by you to any third party.

Liability

Notwithstanding anything to the contrary set forth herein, Emirates NBD, its suppliers, agents, directors, officers, employees, representatives, successors, assigns, affiliates or subsidiaries shall not, directly or indirectly, be liable, in any way, to you or any other person for any: (a) inaccuracies or errors in or omissions from this publication including, but not limited to, quotes and financial data; or (b) loss or damage arising from the use of this publication, including, but not limited to any investment decision occasioned thereby. Under no circumstances, including but not limited to negligence, shall Emirates NBD, its suppliers, agents, directors, officers, employees, representatives, successors, assigns, affiliates or subsidiaries be liable to you for direct, indirect, incidental, consequential, special, punitive, or exemplary damages even if Emirates NBD has been advised specifically of the possibility of such damages, arising from the use of this publication, including but not limited to, loss of revenue, opportunity, or anticipated profits or lost business.



DISCLAIMER

This publication does not provide individually tailored investment advice and is prepared without regard to the individual financial circumstances and objectives of person who receive it. The appropriateness of an investment activity or strategy will depend on the person's individual circumstances and objectives and these activities may not be suitable for all persons. In addition, before entering into any transaction, prospective investors should: (i) ensure that they fully understand the potential risks and rewards of that transaction; (ii) determine independently whether that transaction is appropriate given an investor's investment objectives, experience, financial and operational resources, and other relevant circumstances; (iii) understand that any rates of tax and zakat or any reliation thereto, as may be referred to in this publication may be subject to change over time; (iv) consult their advisers on the legal, regulatory, tax, business, investment, financial and accounting implications of the investment; (v) understand the nature of the investment and the related contract (and contractual relationship) including, without limitation, the nature and extent of their exposure to risk; and (vi) understand any regulatory requirements and restrictions applicable to the prospective investor

Forward Looking

Past performance is not necessarily a guide to future performance and should not be seen as an indication of future performance of any investment activity. The information contained in this publication does not purport to contain all matters relevant to any particular investment or financial instrument and all statements as to future matters are not guaranteed to be accurate. Certain matters in this publication about the future performance of Emirates NBD or members of its group (the Group), including without limitation, future revenues, earnings, strategies, prospects and all other statements that are not purely historical, constitute "forward-looking statements". Such forward-looking statements are based on current expectations or beliefs, as well as assumptions about future events, made from information currently available. Forward-looking statements often use words such as "anticipate", "target", "expect", "estimate", "intend", "plan", "goal", "seek", "believe", "will", "may", "should", "could" or other words of similar meaning. Reliance should not be placed on any such statements in making an investment decision, as forward-looking statements, by their nature, are subject to known and unknown risks and uncertainties that could cause actual results, as well as the Group's plans and objectives, to differ materially from those expressed or implied in the forward-looking statements. Estimates of future performance are based on assumptions that may not be realized.

Risk

Data included in this publication may rely on models that do not reflect or take into account all potentially significant factors such as market risk, liquidity risk, and credit risk. Emirates NBD may use different models, make valuation adjustments, or use different methodologies when determining prices at which Emirates NBD is willing to trade financial instruments and/or when valuing its own inventory positions for its books and records. The use of this publication is at the sole risk of the investor and this publication, and anything contained herein, is provided "as is" and "as available." Emirates NBD makes no warranty of any kind, express or implied, as to this publication, including, but not limited to, merchantability, non-infringement, title, or fitness for a particular purpose or use.

Investment in financial instruments involves risks and returns may vary. The value of investment products mentioned in this document may neither be capital protected nor guaranteed and the value of the investment product and the income derived therefrom can fall as well as rise and an investor may lose the principal amount invested. Investment products are subject to several risks factors, including without limitation, market risk, high volatility, credit and default risk, illiquidity, currency risk and interest rate risk. It should be noted that the value, price or income of securities denominated in a foreign currency may be adversely affected by changes in the currency rates. It may be difficult for the investor to sell or realise the security and to obtain reliable information about its value or the extent of the risks to which it is exposed. Furthermore, the investor will not have the right to cancel a subscription for securities once such subscription has been made. Prospective investors are hereby informed that the applicable regulations in certain jurisdictions may place certain restrictions on secondary market activities with respect to securities.

Before making an investment, investors should consult their advisers on the legal, regulatory, tax, business, investment, financial and accounting implications of the investment. In receiving this publication, the investor acknowledges it is fully aware that there are risks associated with investment activities. Moreover, the responsibility to obtain and carefully read and understand the content of documents relating to any investment activity described in this publication and to seek separate, independent financial advice if required to assess whether a particular investment activity described herein is suitable, lies exclusively with the investor.

Intellectual property

This publication has been developed, compiled, prepared, revised, selected, and arranged by Emirates NBD and others (including certain other information sources) through the application of methods and standards of judgment developed and applied through the expenditure of substantial time, effort, and money and constitutes valuable intellectual property of Emirates NBD and such others. All present and future rights in and to trade secrets, patents, copyrights, trademarks, service marks, know-how, and other proprietary rights of any type under the laws of any governmental authority, domestic or foreign, shall, as between the investor and Emirates NBD, at all times be and remain the sole and exclusive property of Emirates NBD and/or other lawful parties.

Except as specifically permitted in writing, you should not copy or make any use of the content of this publication or any portion thereof or publish, circulate, reproduce, distribute or offer this publication for sale in whole or in part to any other person over any medium including but not limited to over-the-air television or radio broadcast, a computer network or hyperlink framing on the internet or construct a database of any kind. Except as specifically permitted in writing, you shall not use the intellectual property rights connected with this publication, or the names of any individual participant in, or contributor to, the content of this publication, or any variations or derivatives thereof, for any purpose. This publication is intended solely for non-commercial use and benefit, and not for resale or other transfer or disposition to, or use by or for the benefit of, any other person or entity. By accepting this publication in any manner that could compete with the business interests of Emirates NBD. Furthermore, you should not use any of the trademarks, trade names, service marks, copyrights, or logos of Emirates NBD or its subsidiaries in any manner which creates the impression that such items belong to or are associated with you, except as otherwise provided with Emirates NBD's prior written consent. You shall have no ownership rights in and to any of such items.



DISCLAIMER

IMPORTANT INFORMATION ABOUT UNITED KINGDOM

This publication was prepared by Emirates NBD Bank (P.J.S.C) in the United Arab Emirates. It has been issued and approved for distribution to clients by the London branch of Emirates NBD Bank (P.J.S.C) which is authorised by the Prudential Regulation Authority and regulated by the Financial Conduct Authority (FCA) and the Prudential Regulation Authority in the UK. Some investments and services are not available to clients of the London Branch. Any services provided by Emirates NBD Bank (P.J.S.C) outside the UK will not be regulated by the FCA and you will not receive all the protections afforded to retail customers under the FCA regime, such as the Financial Ombudsman Service and the Financial Services Compensation Scheme. Changes in foreign exchange rates may affect any of the returns or income set out within this publication.

IMPORTANT INFORMATION ABOUT SINGAPORE

This publication was prepared by Emirates NBD Bank (P.J.S.C) in the United Arab Emirates. It has been issued and approved for distribution to clients by the Singapore branch of Emirates NBD Bank (P.J.S.C) which is licensed by the Monetary Authority of Singapore (MAS) and subject to applicable laws (including the Financial Advisers Act (FAA) and the Securities and Futures Act (SFA). Any services provided by Emirates NBD Bank (P.J.S.C) outside Singapore will not be regulated by the MAS or subject to the provisions of the FAA and/or SFA, and you will not receive all the protections afforded to retail customers under the FAA and/or SFA. Changes in foreign exchange rates may affect any of the returns or income set out within this publication. Please contact your Relationship Manager for further details or for clarification of the contents, where appropriate. For contact information, please visit www.emiratesnbd.com.

IMPORTANT INFORMATION ABOUT EMIRATES NBD CAPITAL KSA CJSC

Emirates NBD Capital KSA CJSC ("ENBD Capital"), whose registered office is at P.O. Box 341777, Riyadh 11333, Kingdom of Saudi Arabia, is a Saudi closed joint stock company licensed by the Saudi Arabian Capital Market Authority ("CMA") under License number 37-07086 dated 29/08/2007G (corresponding to 16/08/1428H) to deliver a full range of quality investment products and related support services to individuals and institutions in the Kingdom of Saudi Arabia. ENBD Capital is subject to Capital Market Law, and Implementing Regulations in the Kingdom of Saudi Arabia

ENBD Capital's contact details are T +966 (11) 299 3900 and F +966 (11) 299 3955.

This document may not be distributed in the Kingdom of Saudi Arabia except to such persons as are permitted under the Investment Funds Regulations issued by the Capital Market Authority.

The Capital Market Authority does not make any representation as to the accuracy or completeness of this document, and expressly disclaims any liability whatsoever for any loss arising from, or incurred in reliance upon, any part of this document. Prospective subscribers of the securities offered hereby should conduct their own due diligence on the accuracy of the information relating to the securities offered. If you do not understand the contents of this document, you should consult an authorised financial adviser.