

Season greetings from the Fed

- The last policy meeting of 2023 from the Fed was more optimistic than widely expected...
- ... Amplifying the current year-end rally across asset classes, all in the green last week.
- Our recommended profiles make for a great year so far as we're actively preparing for 2024

Last week was all about major Western central banks holding their final meeting of 2023, starting with the mighty Fed on Wednesday. Policy rates were left unchanged, as expected by most, especially by our very own Chief Economist who had called for the end of hikes since July. But there was more: the outlook for rates (the dot-plot) implied 3 rate cuts for 2024, without any previous hike, and both the economic projections and chair Powell's commentaries painted the picture of a perfect soft-landing ahead. This sounded a lot like a "pivot", where the next decision would unambiguously be a cut. Markets of course celebrated, especially as both the ECB and the Bank of England also left their rates unchanged. To illustrate, the US 10-year Treasury yield dropped below 4% - what a change! The Bank of Japan will meet later this week, most likely with focus on the 2024 outlook. They have ample leeway to tighten as their key policy rate is the only to be in negative territory.

Against almost all predictions, 2023 so far is very positive. At respectively 8%, 12% and 14% (rounded), the returns of our profiles are not only great in absolute, but also materially better than our global competition. In all honesty, they also exceed our own expectations – we were indeed right to call 2023 the year of unpredictability. By contrast, 2024 should be a year of answers, and we are working on our annual Global Investment Outlook, which will be released in January.

The week ahead will see the BoJ meeting, Europe CPI, US PCE, personal income and spending, and a few more. We do not expect dramatic market action or shifts in narrative. Since this is our last weekly letter of 2023, we wish you and your beloved ones a wonderful end of the year, and a peaceful, healthy and prosperous 2024.

ASSET CLASSES USD % TOT.RETURN, YTD 2023 & LAST WEEK



MAURICE GRAVIER Chief Investment Officer MauriceG@EmiratesNBD.com

22.0

ANITA GUPTA Head of Equity Strategy AnitaG@EmiratesNBD.com

GIORGIO BORELLI Head of Asset Allocation GiorgioB@EmitatesNBD.com

SATYAJIT SINGH, CFA Head of Fixed Income Strategy SatyajitSI@EmiratesNBD.com

Cross-asset Update

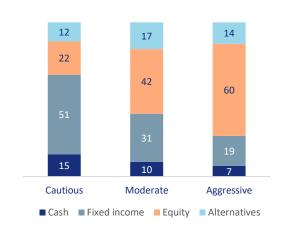
The year is drawing to a close with a bang, as Powell's dovish words spurred an everything rally across asset classes, from equities, to Treasuries, corporate credit, and commodities. Investors must think that the Fed's pivot is going to support the economy, embracing the view that recession odds now are negligible. Indeed, last week the Dow Industrials made new all-time highs, and cyclical sectors like real estate and materials led broader gains. There is some reason for optimism, as forwardlooking indicators like Korean exports suggest that corporate earnings will be inflecting higher, following the earnings recession that started in 4Q22. Also, business confidence surveys point to an improvement in the manufacturing cycle, as the leading new-order-toinventory ratio has been rising for some months now. Overall, we think we can count on activity to sustain markets in the next few months, keeping in mind at the same time that the reality of the lagged effects of monetary tightening could suddenly catch up with the economy and markets calling for new policy intervention.

Under these conditions value stocks should at least partially close the performance gap with the so-called magnificent 7 and more in general the technology sector, and EM equities finally rebound. Credit spreads are likely to remain tight, with yields still appealing in absolute terms despite the recent rally. Amidst this cyclical turn we continue to advise clients to maintain an at least neutral allocation to gold. The Fed is likely to err on the side of easing during an election year, and yields should eventually be suppressed to avoid the unsustainable costs for the servicing of the huge US debt burden. Also, should the dreaded recession materialize against consensus expectations, the yellow metal would be outperforming risk assets.

China has remained out of sync with other markets, with a negative performance year-to-date and repeated disappointments in terms of expected stimulus measures. We think that this will continue, as there is no easy solution to the structural drag of the ailing real estate sector. Also, at the Communist Party's Annual Economic Work Conference the key commitment was for the building of a "modern industrial system", code words for a technology and artificial-intelligence-based system able to compete with the West, US export curbs notwithstanding. Fiscal measures would only be "appropriately stepped up", and monetary policy "prudent".

Overall, with Europe handicapped by higher energy costs in the foreseeable future and China prioritizing financial stability, the current expansion phase remains predicated on US exceptionalism, that is on past exceptional stimulus in the end set to fade.

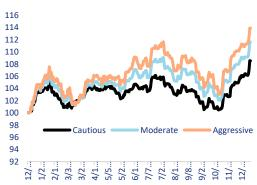
TACTICAL ASSET ALLOCATION: SIMPLIFIED POSITIONING



TAA - RELATIVE POSITIONING - MODERATE PROFILE UW/N/OW: Underweight/Neutral/Overweight

	UW	Ν	OW
Cash			>>>>>
DM Gov.			>>>
DM Credit			>
DM H. Yield	<<		
EM Debt	<<<		
DM Equity	<		
EM Equity		=	
Gold		=	
Hedge Funds	<<		
Real Estate	<		





Source: Bloomberg. CIO Office calculation based on TAA applied to market indices, net total return in USD.

Fixed Income Update

US Treasury bonds rallied sharply, with front-end 2-year yields dropping by 30bps to 4.42%. The 10-year dropped below 4% to 3.91%, and the 30-year ended at 4.01% last week. The rally comes after the FOMC meeting; with the rate pause at 5.25-5.50% widely expected. The 2024 median dot now indicates 75 bps of rate cuts (vs. 50 bps expected in September) and an additional 100 bps of cuts in 2025. Markets are now pricing nearly 120 bp of cuts in 2024. The US CPI increased by 0.1% MOM in November and was up 3.1% from the previous year. US core CPI rose 0.3% MOM in November, in line with consensus expectations. US retail sales unexpectedly jumped 0.3% in November as the holiday shopping season started strongly despite deep discounting.

Like UST, we have seen gains in European instruments, with the 10-year UK gilt yield falling 35bps over the week to 3.68%, while the 10-year German bund dropped 26bps to 2.01%. Both the ECB and BOE kept their policy unchanged. The ECB forecast inflation slowing over 2024 but still not reaching its 2% target until 2025. The ECB also plans to accelerate its pace of quantitative tightening. Markets expect a first cut in ECB policy by early Q2 next year, with as many as five cuts priced in for 2024. Meanwhile, the BoE maintains hawkish language in its statement, saying that "monetary policy is likely to need to be sufficiently restrictive". Markets are pricing in a first cut from the Bank of England as early as May next year. The BOJ is scheduled to meet on 18-19 December, with the market expecting a hold.

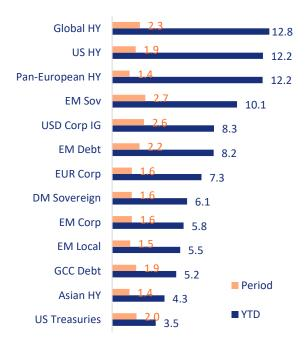
The IG index tightened by 3bps to 106bps this week, while the HY index tightened by 20bps to 430bps. Spreads tightened across the IG sub-indices, led slightly by the Financials sub-index. EM debt spreads remained resilient. JPM highlighted that EM's low debt and high savings at the start of the hiking cycle helped blunt the impact of the tightening. As the easing cycles begins, EM credit growth should rise and the debt service burden fall, and this should prop up EM growth. The GCC index spreads widened by 4bps to 119.

The Central Bank of Egypt and the Central Bank of Turkey have their policy meeting due this week. CBE is expected to keep rates on hold, while the market expects CBRT to raise rates by 250bps to reach 42.5%. CBRT has cumulatively raised 31.5% since May. Last month, S&P revised its outlook on Turkey from stable to positive. Turkey's CDS declined by 40-50bps across the curve during the month. The inflation in Turkey remains high at 62% in November and is expected to rise further before decelerating. Türkiye's twin deficits are declining. S&P projects that the fiscal deficit for 2023 will be lower than targeted at 4.3% of GDP and that the current account deficit will gradually narrow as imports decline sharply during the last four months of the year and into 2024.

FIXED INCOME KEY CONVICTIONS

DEVELOPED MARKETS
OW Quality corporates
OW Government Bonds
UW High Yield
EMERGING MARKETS
Overall UW EM Debt
Favor quality and selectivity
OW Selectively Asia,

FIXED INCOME SUB ASSET CLASS RETURNS (YTD, LAST WEEK)



Source: Bloomberg

Equity Update

A broad global equity rally in its 7th week with developedmarket central banks pausing rate hikes, after two years of tightening. All global sectors are now up for the year. It is a bit worrying on valuations for developed markets, so earnings growth becomes even more important, to maintain market levels, as we roll into 2024.

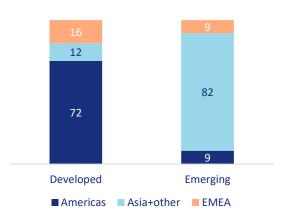
Another positive week for equities with December to date global equities up +3%, adding to a 9% November rally. Year to date global equity returns at +20% look stellar, but half the years in the last decade, the MSCI ACWI has been close to a +20% annual return, so not that surprising after all. Whilst a broad rally more recently, global tech is leading, up over 50% year to date. The magnificent 7 tech stocks are on average up 108% year to date, but it's a broader rally then just them with the semiconductor Index, the SOX up 63% YTD, its second-best year in 20 years.

In the US, the S&P 500 ended the week +2.5% higher, taking YTD net returns to +25%, while the Dow and Nasdaq made new highs. Broad market gains in the US with optimism over inflation, the economy, expectations the Fed will begin cutting interest rates next year, strongerthan-expected retail sales and falling bond yields. The 10year US Treasury yield is down 20% from October highs of c. 5%. Eurozone and Japan equities are also close to 20% returns in USD terms. However, Japan equities reacted to the stronger Yen, and the rally has been muted recently.

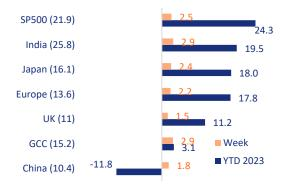
In Asia, Indian equities made new highs and USD returns are c. 20%. China equities remain the only large market negative year to date. For the week China equities up, on a record PBOC liquidity boost and property stocks gaining on loosened buying restrictions. However, China's economic recovery remains uncertain and mixed economic data is unlikely to quell growth worries as retail sales missed expectations, a sign of weak consumer demand. Industrial output rose, however from a low base. The annual economic work conference made industrial policy the top economic priority next year, a let down on expectations of stimulus to boost growth. Policymakers put greater emphasis on developing cutting-edge technology and artificial intelligence.

UAE markets gained a percent last week. The Dubai index is +26% year-to-date recovering from an October sell off. Dubai unveiled a new investment fund to drive investments in strategically important projects, adding to several state-backed wealth funds in the region that manage close to \$4 trillion. The Dubai Investment Fund will house invest government money locally and internationally, and as per media reports will include stakes in DEWA, Salik and Dubai Taxi, all of which were privatized over the past year. We expect more listings in the UAE and the broadening of the market to continue. The banking sector looks undervalued and we expect further upside as dividend payments get announced in early 2024.

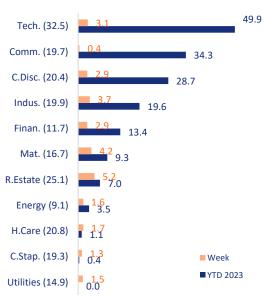
FOUITY RECOMMENDED REGIONAL POSITIONING



MAJOR INDICES PERFORMANCE (TR, US\$) AND 2023PE



Source: Bloomberg consensus. MSCI Indices unless specified.



GLOBAL SECTOR PERFORMANCE (TR, US\$) AND 2023PE

Source: Bloomberg consensus. MSCI All Country World sectors US\$.

DISCLAIMER

Reliance

Emirates NBD Bank PJSC ("Emirates NBD") uses reasonable efforts to obtain information from sources which it believes to be reliable, however, Emirates NBD makes no representation that the information or opinions contained in this publication are accurate, reliable or complete and should not be relied on as such or acted upon without further verification. Opinions, estimates and expressions of judgment are those of the writer and are subject to change without notice. Emirates NBD accepts no responsibility whatsoever for any loss or damage caused by any act or omission taken as a result of the information contained in this publication. Data/information provided herein are intended to serve for illustrative purposes and are not designed to initiate or conclude any transaction. In addition this publication is prepared as of a particular date and time and will not reflect subsequent changes in the market or changes in any other factors relevant to the determination of whether a particular investment activity is advisable. This publication may include data/information taken from stock exchanges and other sources from around the world and Emirates NBD does not guarantee the sequence, accuracy, completeness, or timeliness provided thereto by unaffiliated third parties. Moreover, the provision of certain data/information in this publication is subject to the terms and conditions of other agreements to which Emirates NBD is a party. Anyone proposing to rely on or use the information contained in this publication should independently verify and check the accuracy, completeness, reliability and suitability of the information and should obtain independent and specific advice from appropriate professionals or experts. Further, references to any financial instrument or investment product are not intended to imply that an actual trading market exists for such instrument or product. The information and opinions contained in Emirates NBD publications are provided for personal use and informational purposes only and are subject t

Confidentiality

This publication is provided to you upon request on a confidential basis for informational purposes only and is not intended for trading purposes or to be passed on or disclosed to any other person and/or to any jurisdiction that would render the distribution illegal. The investor may not offer any part of this publication for sale or distribute it over any medium including but not limited to over-the-air television or radio broadcast, a computer network or hyperlink framing on the internet without the prior written consent of Emirates NBD or construct a database of any kind.

Solicitation

None of the content in this publication constitutes a solicitation, offer, opinion, or recommendation by Emirates NBD to buy or sell any security, or to provide legal, tax, accounting, or investment advice or services regarding the profitability or suitability of any security or investment and further does not provide any fiduciary or financial advice.

Third party

The security or investment described in this publication may not be eligible for sale or subscription to certain categories of investors. This publication is not intended for use by, or distribution to, any person or entity in any jurisdiction or country where such use or distribution would be contrary to law or regulation. It is the responsibility of any person in possession of this publication to investigate and observe all applicable laws and regulations of the relevant jurisdiction. This publication may not be conveyed to or used by a third party without the express consent of Emirates NBD. The investor may not use the data in this publication in any way to improve the quality of any data sold or contributed to by the investor to any third party.

Liability

Anything to the contrary herein set forth notwithstanding, Emirates NBD, its suppliers, agents, directors, officers, employees, representatives, successors, assigns, affiliates or subsidiaries shall not, directly or indirectly, be liable, in any way, to you or any other person for any: (a) inaccuracies or errors in or omissions from the this publication including, but not limited to, quotes and financial data; or (b) loss or damage arising from the use of this publication, including, but not limited to any investment decision occasioned thereby. Under no circumstances, including but not limited to negligence, shall Emirates NBD, its suppliers, agents, directors, officers, employees, representatives, successors, assigns, affiliates or subsidiaries be liable to you for direct, indirect, incidental, consequential, special, punitive, or exemplary damages even if Emirates NBD has been advised specifically of the possibility of such damages, arising from the use of this publication, including but not limited to, loss of revenue, opportunity, or anticipated profits or lost business. This publication does not provide individually tailored investment advice and is prepared without regard to the individual financial circumstances and objectives of person who receive it. The appropriateness of an investment activity or strategy will depend on the person's individual circumstances and objectives and these activities may not be suitable for all persons. In addition, before entering into any transaction, the risks should be fully understood and a determination made as to whether a transaction is appropriate given the person's investment objectives, financial and operational resources, experiences and other relevant circumstances. The obligations relating to a particular transaction (and contractual relationship) including, without limitation, the nature and extent of their exposure to risk should be known as well as any regulatory requirements and restrictions applicable thereto.

Forward looking

Past performance is not necessarily a guide to future performance and should not be seen as an indication of future performance of any investment activity. The information contained in this publication does not purport to contain all matters relevant to any particular investment or financial instrument and all statements as to future matters are not guaranteed to be accurate. Certain matters in this publication about the future performance of Emirates NBD or members of its group (the Group), including without limitation, future revenues, earnings, strategies, prospects and all other statements that are not purely historical, constitute "forward-looking statements". Such forward-looking statements are based on current expectations or beliefs, as well as assumptions about future events, made from information currently available. Forward-looking statements often use words such as "anticipate", "target", "expect", "estimate", "intend", "goal", "goal", "seek", "believe", "will", "may", "should", "could" or other words of similar meaning. Undue reliance should not be placed on any such statements in making an investment decision, as forward-looking statements, by their nature, are subject to known and unknown risks and uncertainties that could cause actual results, as well as the Group's plans and objectives, to differ materially from those expressed or implied in the forward-looking statements. Estimates of future performance are based on assumptions that may not be realized.



DISCLAIMER

Risk

Data included in this publication may rely on models that do not reflect or take into account all potentially significant factors such as market risk, liquidity risk, and credit risk. Emirates NBD may use different models, make valuation adjustments, or use different methodologies when determining prices at which Emirates NBD is willing to trade financial instruments and/or when valuing its own inventory positions for its books and records.

The use of this publication is at the sole risk of the investor and this publication and anything contained herein, is provided "as is" and "as available." Emirates NBD makes no warranty of any kind, express or implied, as to this publication, including, but not limited to, merchantability, non-infringement, title, or fitness for a particular purpose or use.

Investment in financial instruments involves risks and returns may vary. The value of and income from your investments may vary because of changes in interest rates, foreign exchange rates, prices and other factors and there is the possibility that you may lose the principle amount invested. Before making an investment, investors should consult their advisers on the legal, regulatory, tax, business, investment, financial and accounting implications of the investment.

In receiving this publication, the investor acknowledges it is fully aware that there are risks associated with investment activities. Moreover, the responsibility to obtain and carefully read and understand the content of documents relating to any investment activity described in this publication and to seek separate, independent financial advice if required to assess whether a particular investment activity described herein is suitable, lies exclusively with the investor.

Intellectual property

This publication has been developed, compiled, prepared, revised, selected, and arranged by Emirates NBD and others (including certain other information sources) through the application of methods and standards of judgment developed and applied through the expenditure of substantial time, effort, and money and constitutes valuable intellectual property of Emirates NBD and such others.

All present and future rights in and to trade secrets, patents, copyrights, trademarks, service marks, know-how, and other proprietary rights of any type under the laws of any governmental authority, domestic or foreign, shall, as between the investor and Emirates NBD, at all times be and remain the sole and exclusive property of Emirates NBD and/or other lawful parties. Except as specifically permitted in writing, the investor may not copy or make any use of the content of this publication or any portion thereof. Except as specifically permitted in writing, the investor shall not use the intellectual property rights connected with this publication, or the names of any individual participant in, or contributor to, the content of this publication, or any variations or derivatives thereof, for any purpose.

This publication is intended solely for non-commercial use and benefit, and not for resale or other transfer or disposition to, or use by or for the benefit of, any other person or entity. By accepting this publication, the investor agrees not to use, transfer, distribute, copy, reproduce, publish, display, modify, create, or dispose of any information contained in this publication in any manner that could compete with the business interests of Emirates NBD. Furthermore, the investor may not use any of the trademarks, trade names, service marks, copyrights, or logos of Emirates NBD or its subsidiaries in any manner which creates the impression that such items belong to or are associated with the investor or, except as otherwise provided with Emirates NBD, prior written consent. The investor has no ownership rights in and to any of such items.

Emirates NBD (P.J.S.C.) is licensed and regulated by the Securities & Commodities Authority and subject to regulation, supervision and control of the Authority. Head Office: Baniyas Road, Deira, PO Box 777, Dubai, UAE

United Kingdom

This publication was prepared by Emirates NBD Bank PJSC in the United Arab Emirates. It has been issued and approved for distribution to clients by the London branch of Emirates NBD Bank PJSC which is authorized by the Prudential Regulation Authority and regulated by the Financial Conduct Authority (FCA) and the Prudential Regulation Authority in the UK. Some investments and services are not available to clients of the London Branch. Any services provided by Emirates NBD Bank PJSC outside the UK will not be regulated by the FCA and you will not receive all the protections afforded to retail customers under the FCA regime, such as the Financial Ombudsman Service and the Financial Services Compensation Scheme. Changes in foreign exchange rates may affect any of the returns or income set out within this publication.

Singapore

This publication was prepared by Emirates NBD Bank PJSC in the United Arab Emirates. It has been issued and approved for distribution to clients by the Singapore branch of Emirates NBD Bank PJSC which is licensed by the Monetary Authority of Singapore (MAS) and subject to applicable laws (including the Financial Advisers Act (FAA) and the Securities and Futures Act (SFA). Any services provided by Emirates NBD Bank PJSC outside Singapore will not be regulated by the MAS or subject to the provisions of the FAA and/or SFA, and you will not receive all the protections afforded to retail customers under the FAA and/or SFA. Changes in foreign exchange rates may affect any of the returns or income set out within this publication. Please contact your Relationship Manager for further details or for clarification of the contents, where appropriate.

For contact information, please visit www.emiratesnbd.com