

# From recession fears to Goldilocks confidence?

- · Last week was another positive one for most asset classes, with a rotation in favour of previous laggards
- The week ahead is very busy with four major central banks meetings as well as CPI and activity numbers
- We haven't changed our modestly conservative positioning in June.

So many traditional early recession indicators have been flashing red for so long that even the most patient bearish investors have started to capitulate. Indeed, recent market action shows that investors are less concerned about recession risk and start to embrace a more favorable outcome, at least for the near-term. Afterall, PMIs continue to display resilience in activity, and the most painful part of monetary tightening is now behind us. Of course, inflation remains a concern (watch the US CPI Tuesday), but central banks are now fine tuning their policies rather than radicalizing them. Confidence prevails: the VIX, index for US stocks implied volatility, is below 14, a level unseen since the Covid outbreak. Most asset classes did well last week, with a rotation favoring the laggards of 2023, from EM stocks and real estate to energy or utilities within DM stocks.

We keep on thinking that the risk of recession, especially in the West, is underpriced by several asset classes. We haven't changed our positioning in June and remain overweight safe bonds and underweight DM stocks. Having said that, should the "Goldilocks interlude" be confirmed, our overweight EM stocks should do well. Markets could worry again at some point, but in the meantime, we are paid to wait with the returns and peace of mind from cash, our largest overweight.

The week ahead will be all about central banks and inflation. We do not expect the Fed to hike but they should guide for their intention to do more. The ECB should increase their policy rate by 25 basis points and also guide for more. The BoJ could continue to prepare the market for a tweak in their yield control on government bonds. We will look at CPI in the US Tuesday and in Europe Friday, as well as at industrial and retail sales for both the US and China on Thursday.

ASSET CLASSES <u>USD</u> % TOT.RETURN, YTD 2023 & LAST WEEK





MAURICE GRAVIER
Chief Investment Officer
MauriceG@EmiratesNBD.com

ANITA GUPTA Head of Equity Strategy AnitaG@EmiratesNBD.com

GIORGIO BORELLI **Head of Asset Allocation**GiorgioB@EmitatesNBD.com

SATYAJIT SINGH, CFA Head of Fixed Income Strategy SatyajitSI@EmiratesNBD.com



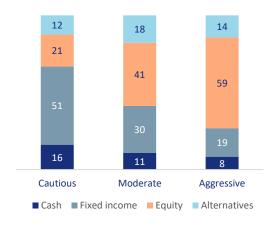
## **Cross-asset Update**

A piece of the ever more scrutinized US labour market puzzle, in the form of sharply rising jobless claims, suggested last week that employment conditions could be starting to loosen in the United States. Yet, consumer discretionary stocks took the reading in their stride, and investors will want to see more evidence that the economy is buckling, before selling their beloved stocks in earnest. Indeed, we already observed that the market has turned more pro-cyclical since the strong May jobs report, and Bank of America US equity strategist Savita Subramanian gave her nod, saying that she sees the rally broadening out to cyclical stocks. After all, with IT megacaps having led equities higher, the most cyclical chunk of the market still cheap, Quantitative Tightening going on and the economy still showing positive growth, why keep on piling on the same theme when cyclical exposure offers some value? Bottom line, the post jobsreport rotation is likely to continue.


China's inflation remained close to zero in May, with a weakening economic recovery and giving the central bank scope to increase stimulus. The CPI increased 0.2% from a year earlier, while the PPI declined 4.6%. This comes on the back of reports showing contracting manufacturing activity and shrinking exports, overall heightening the risk of deflation. Pressure has been growing on the PBOC to cut rates to support private businesses. A cut might occur very soon, followed some months down the road by a lowering of the reserve requirement ratio for banks. The current Goldilocks interlude marked by positive growth and falling inflation in the West, alongside the prospect for Chinese stimulus should finally be able to boost EM equities.

However hard investors try to deflect their attention from the dreaded recession word, there is always some new Cassandra highlighting the inevitable. This time it is the turn of Professor Campbell Harvey, the gifted mind that was first to uncover the link between the yield curve and US recessions. He said that the amount of hiking that has already occurred will make itself felt and eventually crack the economy, an argument we have some sympathy for. And the banking crisis, still simmering and for now just dormant in his view, is simply a symptom of the over-tightening. What investors will like least to hear, is that Harvey has found that the duration of the yield curve inversion is "highly predictive" of the length of a recession. So, no matter how shallow the next contraction could be, it would be long indeed this time. By the way, we would be adding that historically we have been on the verge of a recession each time the yield curve has re-steepened in positive territory, that is when markets have started to discount rate cuts. For now, we may not be even done with the tightening, so maybe we should go back to chasing the fledgling cyclical rotation for a while longer.

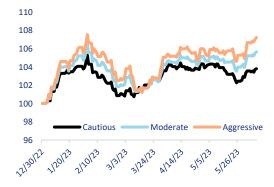
## TACTICAL ASSET ALLOCATION: SIMPLIFIED POSITIONING



TAA – RELATIVE POSITIONING – MODERATE PROFILE UW/N/OW:Underweight/Neutral/Overweight



TAA – 2023 INDICATIVE PERFORMANCE



Source: Bloomberg. CIO Office calculation based on TAA applied to market indices, net total return in USD.



## **Fixed Income Update**

We enter a period of heightened central bank activity. After the hawkish jolt from BoC and RBA last week, six central banks from G-10 countries will meet for policy rate decisions in the next few days. This is a very delicate period for rate movement. Both institutions followed the Hike-Pause-Hike instead of the Hike-Pause-Cut customary of Central Banks, blaming the insistent inflation. Heightened bets on Higher for Longer rates lifted the front-end rates while the long-end increased slightly, with 30-year hardly changing on a weekly basis.


The first wave of increased bills sales as the US Treasury rebuilds its cash coffers following Washington's deal to suspend the nation's debt limit was met with healthy demand. Treasury has increased bill auction sizes for the one to six-month tenors, totalling almost \$60 billion in larger auction sizes, as well as adding regularly issued 6-week cash management bills with a starting offering size of \$45 billion. Bank of America expects bill issuance to amount to \$1 trillion from June to August, with the accumulated total rising to \$1.4 trillion by year-end.

As many as four central banks from the G-10 meet this week. The Fed is widely expected to pause on Wednesday with crucial inflation data release a day prior, which would make the meeting interesting. As for the dots, we need at least three officials upgrading their terminal rate forecast for the '23 median to move higher. ECB is expected to hike the rates by 25 bps. The next challenge will be dealing with a multi-speed European economy where the advertised wage growth is indeed strong in Germany and France while Italy sees a pullback. BoJ would stay put even though the core CPI forecast for Q4 23 has moved up to 2.05% from 1.2% at the start of the year.

While a Fed rate hike is not our base case, the best in the STIR futures indicate that market players are placing more short positions in the 3, 6, and 9-month horizon for the SOFR futures. Though the positioning for bond futures remains moderately bearish, we haven't seen a significant increase in those short positions. This indicates the market's expectations of a range-bound long-end yield, which should be positive for locking in long-duration carry-in quality credit without significant interest rate risk.

Lastly, while the focus is justifiably on the US CPI release this week, Retail Sales is another data point crucial for the movement of the yields. According to Vanda's research, the high-frequency credit card data indicate something in the 0.2-0.4% MoM range for most of the ex-auto/gas and control figures for May, which is higher than consensus. US consumer spending activity over the past couple of weeks has been solid, with increases in Goods and Services spending. If the retail sales positively surprise this month, Treasury yields would almost certainly rise from current levels but should not break out above 4%.

FIXED INCOME KEY CONVICTIONS



FIXED INCOME SUB ASSET CLASS RETURNS (YTD, LAST WEEK)



Source: Bloomberg



# **Equity Update**

Positive returns from global equities last week with Japan continuing to outperform, the Russell 2000 playing catch up, regional US banks off their lows and a broad EM rally. Locally, the DFM had a strong week +2.7% whist the ADX ended 0.4% lower. This year the Dubai bourse performance has been stronger, with real estate and banks boosting gains. Higher off plan housing offtake and a vibrant economy are boosting both sectors.

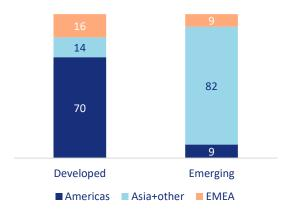
The potential profit boost from AI has provided a tail wind for equities, while risks from recession and hawkish Fed policy remain. This week we get central bank meetings from Europe, Japan and the U.S., along with U.S. inflation data that will influence the Fed's monetary policy path. The US regional bank crisis is behind us, at least for now, and a debt ceiling solution reached without any of the 2011 volatility. Excitement around generative AI has reinforced profitability growth and a supportive macro environment suggest outperformance may continue, with the caveat of some volatility.

If economic growth data is resilient and inflation trends lower, a declining equity risk premium will offset slightly higher interest rates and a higher equity multiple. Equities are currently competing with cash (yielding 5%) and IG credit (5%). While these are less risky asset classes, the VIX at 14.4 is indicative of lower volatility for equities. Also, positive for sentiment is consensus estimates for the S&P 500 for Q2 2023, of earnings growth of -6.4%; revenue growth -0.4% and then a turnaround with Q3, earnings growth of 0.8%; revenue growth 1.2%; Q4, earnings growth pf 8.2%; revenue growth 3.2% and in line with our estimates ending with flat earnings growth for CY2023. For 2024 estimates jump up sharply to earnings growth of 12.3%; revenue growth of 4.9%.

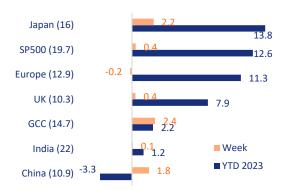
We are neutral US equities. The Nasdaq is +27% YTD as the technology sector has left nearly all other sectors behind. But recommend a broader US positioning as cyclical sectors should play catch up and big tech is trading at 1.5X broader market valuations. The S&P 500 was up 0.4% last week and officially in a bull market (+20% from lows). The S&P 500 +13% YTD, has been driven by gains from big tech, and muted returns for most other stocks. The equal-weighted S&P 500 is in comparison only +3% YTD. with Apple, Nvidia, Microsoft, Amazon. Tesla, Meta and Alphabet up +40% to 170% YTD and now comprising close to one third of S&P 500 market cap. Valuations for the S&P 500 at 19.7 X forward P/E are above our fair value estimate 18.2X which was based on a tightening cycle lower multiple. Slowing inflation, better than expected growth, and elevated market concentration supports the higher multiple. On a similar note, the Euro Stoxx up 15% YTD is also in a narrow rally with mega cap outperforming including the key consumer, luxury, tech stocks: Nestle, Airbus, ASML, BMW, Siemens, Safran, LVMH, et al.

We have retained our overweight EM Asia outlook and expect Chinas consumption recovery (estimated \$1 trillion in excess savings) to be driven more by a gradual recovery and initially led by services and middle-to-high-income consumers, before broadening to goods and low-to-middle-income consumers.

### FOUITY RECOMMENDED REGIONAL POSITIONING

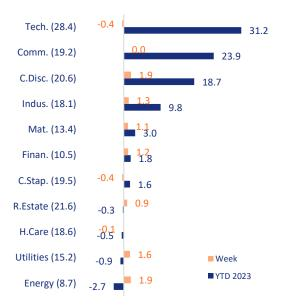


## MAJOR INDICES PERFORMANCE (TR, US\$) AND 2023PE



Source: Bloomberg consensus. MSCI Indices unless specified.

## GLOBAL SECTOR PERFORMANCE (TR, US\$) AND 2023PE



Source: Bloomberg consensus. MSCI All Country World sectors US\$.



# DISCLAIMER

#### Reliance

Emirates NBD Bank PJSC ("Emirates NBD") uses reasonable efforts to obtain information from sources which it believes to be reliable, however, Emirates NBD makes no representation that the information or opinions contained in this publication are accurate, reliable or complete and should not be relied on as such or acted upon without further verification. Opinions, estimates and expressions of judgment are those of the writer and are subject to change without notice. Emirates NBD accepts no responsibility whatsoever for any loss or damage caused by any act or omission taken as a result of the information contained in this publication. Data/information provided herein are intended to serve for illustrative purposes and are not designed to initiate or conclude any transaction. In addition this publication is prepared as of a particular date and time and will not reflect subsequent changes in the market or changes in any other factors relevant to the determination of whether a particular investment activity is advisable. This publication may include data/information taken from stock exchanges and other sources from around the world and Emirates NBD does not guarantee the sequence, accuracy, completeness, or timeliness provided thereto by unaffiliated third parties. Moreover, the provision of certain data/information in this publication is subject to the terms and conditions of other agreements to which Emirates NBD is a party. Anyone proposing to rely on or use the information contained in this publication should independently verify and check the accuracy, completeness, reliability and suitability of the information and should obtain independent and specific advice from appropriate professionals or experts. Further, references to any financial instrument or investment product are not intended to imply that an actual trading market exists for such instrument or product. The information and opinions contained in Emirates NBD publications are provided for personal use and informational purposes only and are subject t

### Confidentiality

This publication is provided to you upon request on a confidential basis for informational purposes only and is not intended for trading purposes or to be passed on or disclosed to any other person and/or to any jurisdiction that would render the distribution illegal. The investor may not offer any part of this publication for sale or distribute it over any medium including but not limited to over-the-air television or radio broadcast, a computer network or hyperlink framing on the internet without the prior written consent of Emirates NBD or construct a database of any kind.

#### Solicitation

None of the content in this publication constitutes a solicitation, offer, opinion, or recommendation by Emirates NBD to buy or sell any security, or to provide legal, tax, accounting, or investment advice or services regarding the profitability or suitability of any security or investment and further does not provide any fiduciary or financial advice.

## Third party

The security or investment described in this publication may not be eligible for sale or subscription to certain categories of investors. This publication is not intended for use by, or distribution to, any person or entity in any jurisdiction or country where such use or distribution would be contrary to law or regulation. It is the responsibility of any person in possession of this publication to investigate and observe all applicable laws and regulations of the relevant jurisdiction. This publication may not be conveyed to or used by a third party without the express consent of Emirates NBD. The investor may not use the data in this publication in any way to improve the quality of any data sold or contributed to by the investor to any third party.

## Liability

Anything to the contrary herein set forth notwithstanding, Emirates NBD, its suppliers, agents, directors, officers, employees, representatives, successors, assigns, affiliates or subsidiaries shall not, directly or indirectly, be liable, in any way, to you or any other person for any: (a) inaccuracies or errors in or omissions from the this publication including, but not limited to, quotes and financial data; or (b) loss or damage arising from the use of this publication, including, but not limited to any investment decision occasioned thereby. Under no circumstances, including but not limited to negligence, shall Emirates NBD, its suppliers, agents, directors, officers, employees, representatives, successors, assigns, affiliates or subsidiaries be liable to you for direct, incidental, consequential, special, punitive, or exemplary damages even if Emirates NBD has been advised specifically of the possibility of such damages, arising from the use of this publication, including but not limited to, loss of revenue, opportunity, or anticipated profits or lost business. This publication does not provide individually tailored investment advice and is prepared without regard to the individual financial circumstances and objectives of person who receive it. The appropriateness of an investment activity or strategy will depend on the person's individual circumstances and objectives and these activities may not be suitable for all persons. In addition, before entering into any transaction, the risks should be fully understood and a determination made as to whether a transaction is appropriate given the person's investment objectives, financial and operational resources, experiences and other relevant circumstances. The obligations relating to a particular transaction (and contractual relationship) including, without limitation, the nature and extent of their exposure to risk should be known as well as any regulatory requirements and restrictions applicable thereto.

## Forward looking

Past performance is not necessarily a guide to future performance and should not be seen as an indication of future performance of any investment activity. The information contained in this publication does not purport to contain all matters relevant to any particular investment or financial instrument and all statements as to future matters are not guaranteed to be accurate. Certain matters in this publication about the future performance of Emirates NBD or members of its group (the Group), including without limitation, future revenues, earnings, strategies, prospects and all other statements that are not purely historical, constitute "forward-looking statements". Such forward-looking statements are based on current expectations or beliefs, as well as assumptions about future events, made from information currently available. Forward-looking statements often use words such as "anticipate", "target", "expect", "estimate", "intend", "plan", "goal", "seek", "believe", "will", "may", "should", "could" or other words of similar meaning. Undue reliance should not be placed on any such statements in making an investment decision, as forward-looking statements, by their nature, are subject to known and unknown risks and uncertainties that could cause actual results, as well as the Group's plans and objectives, to differ materially from those expressed or implied in the forward-looking statements. Estimates of future performance are based on assumptions that may not be realized.



# DISCLAIMER

### Risk

Data included in this publication may rely on models that do not reflect or take into account all potentially significant factors such as market risk, liquidity risk, and credit risk. Emirates NBD may use different models, make valuation adjustments, or use different methodologies when determining prices at which Emirates NBD is willing to trade financial instruments and/or when valuing its own inventory positions for its books and records.

The use of this publication is at the sole risk of the investor and this publication and anything contained herein, is provided "as is" and "as available." Emirates NBD makes no warranty of any kind, express or implied, as to this publication, including, but not limited to, merchantability, non-infringement, title, or fitness for a particular purpose or use.

Investment in financial instruments involves risks and returns may vary. The value of and income from your investments may vary because of changes in interest rates, foreign exchange rates, prices and other factors and there is the possibility that you may lose the principle amount invested. Before making an investment, investors should consult their advisers on the legal, regulatory, tax, business, investment, financial and accounting implications of the investment

In receiving this publication, the investor acknowledges it is fully aware that there are risks associated with investment activities. Moreover, the responsibility to obtain and carefully read and understand the content of documents relating to any investment activity described in this publication and to seek separate, independent financial advice if required to assess whether a particular investment activity described herein is suitable, lies exclusively with the investor.

## Intellectual property

This publication has been developed, compiled, prepared, revised, selected, and arranged by Emirates NBD and others (including certain other information sources) through the application of methods and standards of judgment developed and applied through the expenditure of substantial time, effort, and money and constitutes valuable intellectual property of Emirates NBD and such others.

All present and future rights in and to trade secrets, patents, copyrights, trademarks, service marks, know-how, and other proprietary rights of any type under the laws of any governmental authority, domestic or foreign, shall, as between the investor and Emirates NBD, at all times be and remain the sole and exclusive property of Emirates NBD and/or other lawful parties. Except as specifically permitted in writing, the investor may not copy or make any use of the content of this publication or any portion thereof. Except as specifically permitted in writing, the investor shall not use the intellectual property rights connected with this publication, or the names of any individual participant in, or contributor to, the content of this publication, or any variations or derivatives thereof, for any purpose.

This publication is intended solely for non-commercial use and benefit, and not for resale or other transfer or disposition to, or use by or for the benefit of, any other person or entity. By accepting this publication, the investor agrees not to use, transfer, distribute, copy, reproduce, publish, display, modify, create, or dispose of any information contained in this publication in any manner that could compete with the business interests of Emirates NBD. Furthermore, the investor may not use any of the trademarks, trade names, service marks, copyrights, or logos of Emirates NBD or its subsidiaries in any manner which creates the impression that such items belong to or are associated with the investor or, except as otherwise provided with Emirates NBD, prior written consent. The investor has no ownership rights in and to any of such items.

Emirates NBD (P.J.S.C.) is licensed and regulated by the Securities & Commodities Authority and subject to regulation, supervision and control of the Authority. Head Office: Baniyas Road, Deira, PO Box 777, Dubai, UAE

## **United Kingdom**

This publication was prepared by Emirates NBD Bank PJSC in the United Arab Emirates. It has been issued and approved for distribution to clients by the London branch of Emirates NBD Bank PJSC which is authorized by the Prudential Regulation Authority and regulated by the Financial Conduct Authority (FCA) and the Prudential Regulation Authority in the UK. Some investments and services are not available to clients of the London Branch. Any services provided by Emirates NBD Bank PJSC outside the UK will not be regulated by the FCA and you will not receive all the protections afforded to retail customers under the FCA regime, such as the Financial Ombudsman Service and the Financial Services Compensation Scheme. Changes in foreign exchange rates may affect any of the returns or income set out within this publication.

## Singapore

This publication was prepared by Emirates NBD Bank PJSC in the United Arab Emirates. It has been issued and approved for distribution to clients by the Singapore branch of Emirates NBD Bank PJSC which is licensed by the Monetary Authority of Singapore (MAS) and subject to applicable laws (including the Financial Advisers Act (FAA) and the Securities and Futures Act (SFA). Any services provided by Emirates NBD Bank PJSC outside Singapore will not be regulated by the MAS or subject to the provisions of the FAA and/or SFA, and you will not receive all the protections afforded to retail customers under the FAA and/or SFA. Changes in foreign exchange rates may affect any of the returns or income set out within this publication. Please contact your Relationship Manager for further details or for clarification of the contents, where appropriate.

For contact information, please visit www.emiratesnbd.com